

## STUDIO DESIGN QUESTIONNAIRE

PROJECT NAME:	TODAY'S DATE:							
Client Information: Name:	Phone:							
Address:								
Е-маіl:	Fax:							
BILLING CONTACT AND ADDRESS (CHECK IS SAME	AS CLIENT D):							
Phone/Fax:								
ARCHITECT NAME:	Phone:							
Builder Name:	Phone:							
Interior Designer Name:	PHONE:							
Address:  Room Status:								
USES (ENSEMBLE RECORDING, OVERDUBS, MIX, PO								
INTENDED NUMBER OF ROOMS: Room Theme and Desired Look:								
BUDGETS AND SCHEDULES: CONSTRUCTION BUDGET:								
EXPECTED COMPLETION DATE:								
PLANS AND PICTURES (PLEASE SEND US ANY PLANS O	R PICTURES YOU MAY ALREADY HAVE):							



### STUDIO DESIGN QUESTIONNAIRE

#### **PROJECT SCOPE**

PLEASE RANK THE IMPORTANCE OF THE FOLLOWING ISSUES. CIRCLE THE RIGHT CHOICE AND ADD ANY NOTES OR COMMENTS BELOW. IF YOU DON'T KNOW, DO NOT CIRCLE A CHOICE.

HOW IMPORTANT IS THIS STUDIO		Top Level Pro
COMMENTS:		
How often do you intend to u RARELY COMMENTS:	REGULARLY	
Sound Isolation: Not important Comments:		IMPORTANT VERY IMPORTANT
BACKGROUND NOISE CONTROL:	SOMEWHAT IMPORTANT	Very Important
HVAC NOISE CONTROL: NOT IMPORTANT COMMENTS:	SOMEWHAT IMPORTANT	Very Important
BASS PERFORMANCE:	SOMEWHAT IMPORTANT	Very Important
ROOM TONE FOR RECORDING/A	SOMEWHAT IMPORTANT	Very Important
SURROUND SOUND COMPATIBLE:	SOMEWHAT IMPORTANT	Very Important
LOCK TO PICTURE:		
Do you need a plan set?	NEED ROUGH DOCUMENTATIO	N CONSTRUCTION GRADE
INTERIOR DESIGN WORK? By others Comments:	I want PMI involved	PMI TO DESIGN THE ROOM
	SOMEWHAT IMPORTANT	
	OR VIDEO EQUIPMENT YOU WANT 1	

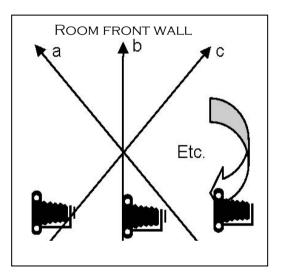
#### DOCUMENTATION - PICTURES:



### STUDIO DESIGN QUESTIONNAIRE

PLEASE SUPPLY THE FOLLOWING PICTURES. TAKE ALL THE PICTURES IN A SEQUENCE AND DO NOT RENAME THEM. THE CAMERA WILL AUTOMATICALLY CREATE AN INCREMENTED FILE NAME SET, WHICH WILL MAKE IT EASY TO FOLLOW:

- 1. VIEWS OF ALL THE WALLS AND CORNERS IN THE FOLLOWING ORDER:
  - A. START WITH A PICTURE OF THE FRONT LEFT CORNER TAKEN FROM THE RIGHT REAR CORNER
  - B. CONTINUE WITH A PICTURE OF THE FRONT WALL TAKEN FROM THE MIDDLE OF THE REAR WALL
  - C. CONTINUE WITH A PICTURE OF THE FRONT RIGHT CORNER TAKEN FROM THE LEFT REAR CORNER
  - D. CONTINUE WITH A PICTURE OF THE RIGHT WALL TAKEN FROM THE MIDDLE OF THE LEFT WALL
  - E. CONTINUE WITH A PICTURE OF THE RIGHT REAR WALL TAKEN FROM THE FRONT LEFT CORNER
  - F. CONTINUE AROUND THE ROOM IN CLOCKWISE DIRECTION (SEE DIAGRAM BELOW).



2. IF POSSIBLE SET THE CAMERA ORIENTATION ON ITS SIDE TO GET MORE OF THE CEILING AND FLOOR.

#### 3. VIEWS OF THE CEILING:

TAKE ENOUGH PICTURES OF THE CEILING AREA TO FULLY DOCUMENT IT, GOING AROUND THE ROOM IN CLOCKWISE DIRECTION.

#### 4. VIEWS OF OTHER ELEMENTS IN THE ROOM:

DOCUMENT ANY PLUMBING, VENTILATION, MOTORS OR OTHER SERVICES.

#### 5. VIEWS OF AUDIO/VIDEO EQUIPMENT:

DOCUMENT ANY OF THE AUDIO/VIDEO EQUIPMENT ALREADY IN THE ROOM



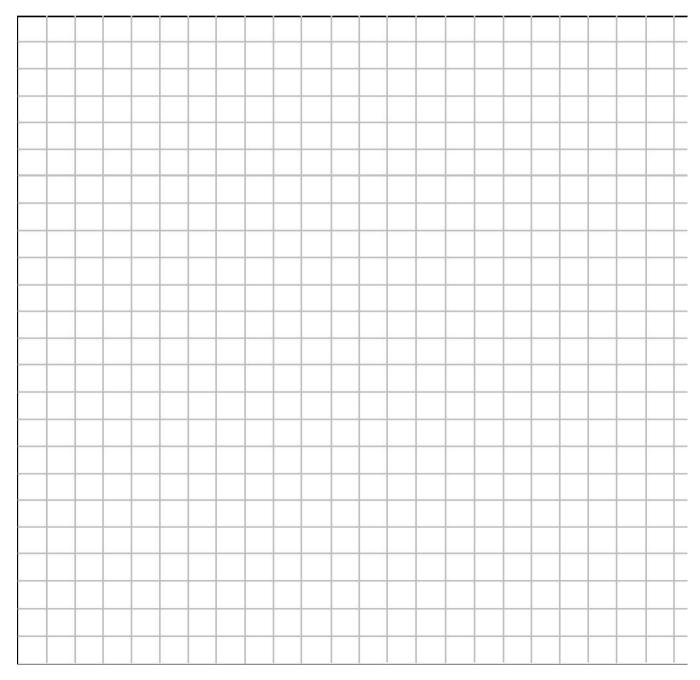
### STUDIO DESIGN QUESTIONNAIRE

#### **DOCUMENTATION - PLANS**

PLEASE SUPPLY THE FOLLOWING DRAWINGS IF AVAILABLE:

- 1. FLOOR PLAN OF ROOM
- 2. ELEVATION OF 4 WALLS
- 3. DETAIL OF CEILING
- 4. DETAIL OF ALL WALL CONSTRUCTION
- 5. ALL MECHANICAL DRAWINGS, INCLUDING HVAC PLANS


PLAN VIEW SKETCH OF ROOM





## STUDIO DESIGN QUESTIONNAIRE

Elevation 1




#### ELEVATION 2

· · · · ·												



## STUDIO DESIGN QUESTIONNAIRE

ELEVATION 3



#### **ELEVATION 4**

1												



STUDIO DESIGN QUESTIONNAIRE

NOTES: PLEASE ADD ANY Comments or notes here

PERFORMANCE MEDIA INDUSTRIES, LTD. 61 GALLI DRIVE • SUITE B • NOVATO • CA 94949 • USA (415) 883 1476 • (415) 883 8147 Fax • INFO@PMILTD.COM